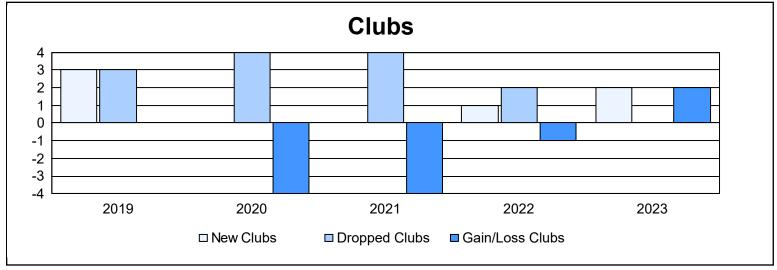
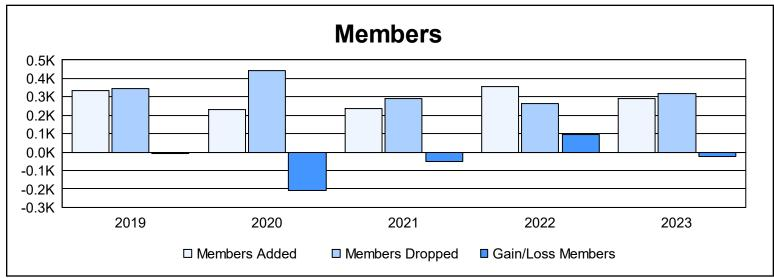
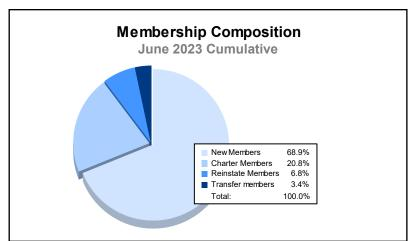
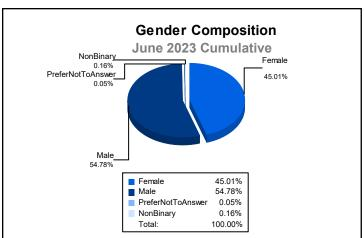
District 2 S4 As of June 2023 Cumulative

Year	New Clubs	Dropped Clubs	Gain/ Loss Clubs	New Members	Charter Members	Reinstate Members	Transfer Members	Total Member Added	Total Members Dropped	Gain/ Loss Members
2018-2019	3	3	0	196	99	30	10	335	345	-10
2019-2020	0	4	-4	151	38	29	13	231	442	-211
2020-2021	0	4	-4	197	10	16	15	238	289	-51
2021-2022	1	2	-1	296	32	18	12	358	261	97
2022-2023	2	0	2	202	61	20	10	293	319	-26
Average	1	3	-1	208	48	23	12	291	331	-40









MBR0065 Page 2 of 2 5/10/2024 0:26:36PM